

AUDI

A3 3-door	08/2012 >>
A3 Sportback	02/2013 >>
A3 Sportback e-tron	11/2014 >>
A3 Sportback g-tron	02/2014 >>
A3 Saloon	09/2013 >>
A3 Cabriolet	03/2014 >>
A3 (8Y) Sportback	04/2020 >>
A3 (8Y) Saloon	06/2020 >>
Q2	09/2016 >>
Q3	12/2018 >>
Q3 Sportback	10/2019 >>
Q4 e-tron	06/2021 >>
04 Sportback e-trop	09/2021 >>

SEAT

Ateca	06/2016 >>
Leon 5-door	11/2012 >>
Leon III SC	06/2013 >>
Leon e-hybrid	11/2020 >>
Leon III ST	11/2013 >>
Leon ST e -hybrid	11/2020 >>
Leon X-Perience	10/2014 >>
Leon IV	04/2020 >>
Leon IV Sportstourer	04/2020 >>
Tarraco	01/2019 >>
Tarraco e-hybrid	02/2021 >>
Cupra Born	11/2021 >>
Cupra Formentor	10/2020 >>
Cupra Leon	12/2020 >>
Cupra Leon e -hybrid	12/2020 >>
Cupra Leon ST	12/2020 >>
Cupra Leon ST e -hybrid	12/2020 >>

SKODA

04/2021 >> 11/2022 >> 11/2017 >> 02/2019 >> 02/2019 >> 01/2017 >> 07/2017 >>
02/2013 >> 05/2013 >>
08/2014 >>
03/2020 >> 05/2024
03/2020 >> 05/2024 06/2015 >>
09/2015 >>
09/2021 >>

VOLKSWAGEN

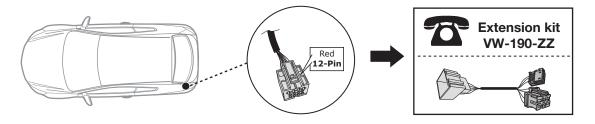
VOLKSWAGEN

Passat GTE Plug-in-Hybrid	10/2015 >>
Passat GTE Variant Plug-in-Hybrid	10/2015 >>
Passat Alltrack	09/2015 >>
Touran II	09/2015 >>
Tiguan II	04/2016 >>
Tiguan Allspace	06/2017 >>
Tiguan eHybrid	02/2021 >>
T-Roc	11/2017 >>
T-Roc Cabrio	03/2020 >>
Taigo	12/2021 >>
ID.3	07/2020 >>
ID.4	03/2021 >>
ID.5	05/2022 >>

Part No: VW-190-07MU

Electric wiring kit for towbars / 7-pin / 12N / 12 Volt / ISO 1724 **Product overview**

All models with trailer preparation until 05/2014: adapter-kit necessary!





IMPORTANT!

This electric kit has to be installed by a professional workshop or a suitable qualified person.

The installation instructions must have been read and fully understood before the start of any installation. Please contact your wiring kit provider or the hotline shown in the footer should you need assistance!

Make sure the vehicle is approved/homologated by the manufacturer to tow a trailer!

Also please check that there is a definite compatibility between this vehicle and the electric kit!

Following the installation of the electric kit, the fitting instructions should be kept together with the vehicle service document and vehicle handbook. The fitting instructions contain important information relating to the use and function of the towing kit as well as for any diagnostic or activation process, that might have to be repeated in the future (e.g. after the performance of a vehicle software update).

All warranty claims will be forfeited if the electric kit or components contained therein are used incorrectly or modified. If a towing socket adaptor has been used to connect to the trailer or bike rack, this must be removed from the trailer socket once the trailer or bike rack has been disconnected.

If the trailer or bike rack is not equipped with a rear fog lamp, depending on the towing vehicle type, the correct function of the towing kit cannot be guaranteed. In such cases, a rear fog lamp should be retro fitted.

This towing electric kit will not be covered under warranty if any technical or electrical modifications or software updates have been performed by the vehicle manufacturer after the initial commissioning of the kit. That applies especially to modifications or updates which may cause malfunctions in the trailer socket or any other part of the trailer electrical equipment!

Depending on the type of trailer module used in this electric kit, diagnostic interrogation with the vehicle's electrical system may be limited or will not function. The error memory inside the trailer module may not be able to be accessed by vehicle manufacturers diagnostic system.

Error logs relating to the trailer electrical equipment, that may be generated in the vehicle manufacturers diagnostic system as a result of a test procedure, may be due to the incorrect installation of the towing electric kit or the false activation of the trailer module.

We always recommend whenever possible, the following troubleshooting process:

- → An analysis of the vehicle's error memory and possibly clearing of all faults before the start of the installation!
- Try disconnecting the trailer module from the towing harness and re-start the fault clearing process!
- → If in doubt, limit the time for troubleshooting to a max of 0,5 hours and call our Technical Support Team!

Please follow our instructions carefully and always test the towing electrics using a true lighting board or a specifically designed bulb tester. If an LED tester is used, ensure it is equipped with correct load resistors or malfunctions will occur!

This instruction is subject to changes and we reserve the right to make changes to design, colour etc.

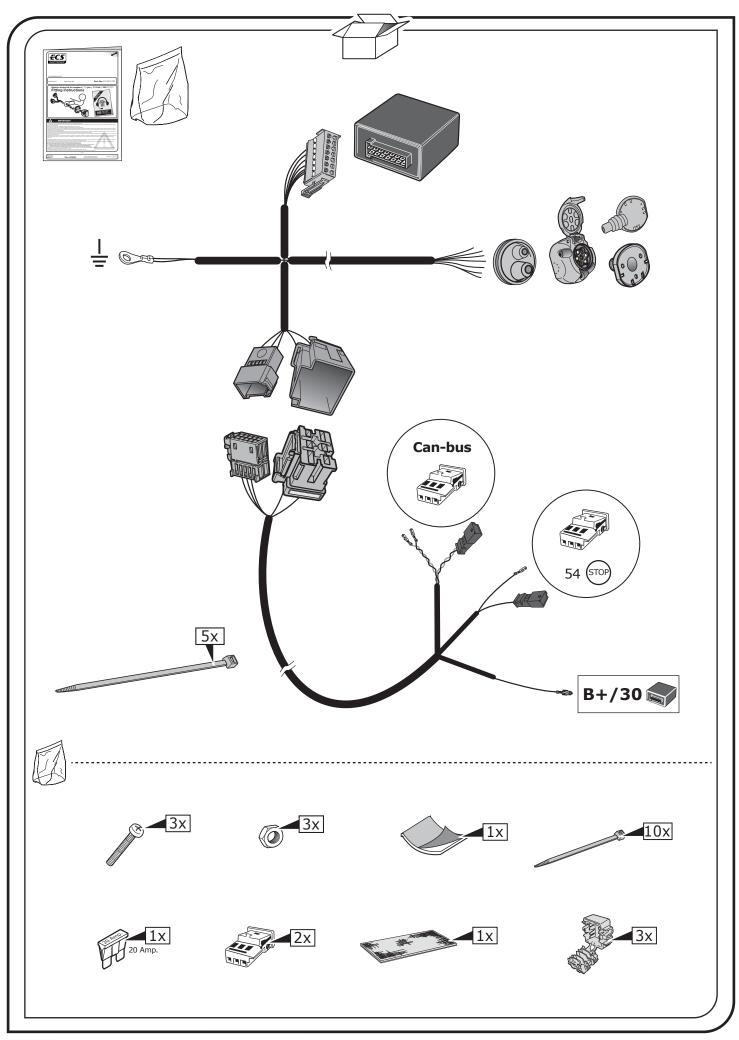
All of the data and illustrations may not be an exact representation but the text contained in this instruction must be observed!

1/4

ECS UK c/o 3 Hardman Street Manchester M3 3AT

SALE: +44 (0) 1625 462281 TECHNICAL: +44 (0) 7440 202052 WEB: www.ecs-electronicsuk.co.uk

Email-sales: uksales@ecs-elecrtronics.com Email-technical: ukts@ecs-electronics.com Revision: 27 / 17.07.2024 VW-190-07MU



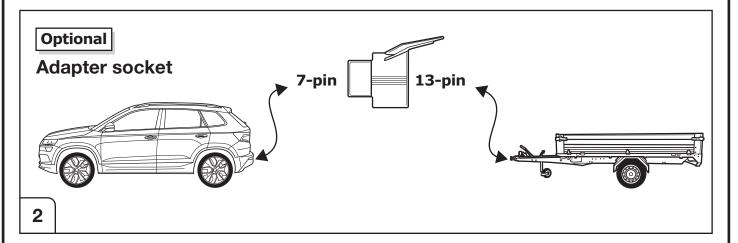


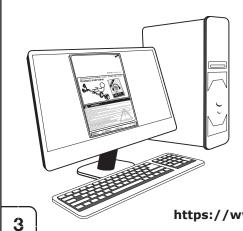


Consult your supplier.



1





Fitting Instructions




Download

from



https://www.ecs-electronicsuk.co.uk/en/vw19007mu.html#manualinfo



Note: It may be necessary to check if this vehicle has a stored radio code before disconnecting the battery!



4

3/4

